





AirLink® RV55 Rugged LTE-A Pro Router

- Centrally managed, secure LTE broadband connectivity for remote fixed or vehicle applications in harsh environments
- Public safety agencies can quickly connect to critical equipment such as body cameras
- Ultra-Low Power consumption, ideal for solar or battery powered installations.
- Connect your field workers and devices with flexible dual Wi-Fi, and ethernet
- Reduces complexity in connecting legacy equipment with dual serial, ethernet, and multi-protocol support
- Powerful remote cloud-based or on-premises management solutions
- Proven reliability and over 3 million AirLink routers and gateways deployed
- Includes 1 year of AirLink
 Complete network
 management, technical support,
 and extended warranty

Compact, Industrial Grade, Low Power LTE-Advanced Connectivity

The AirLink® RV55 is the industry's most rugged, compact, LTE-Advanced Pro router. Simple to install, and easy to manage, the RV55 router is designed to connect critical infrastructure, remote assets, and mobile fleets.

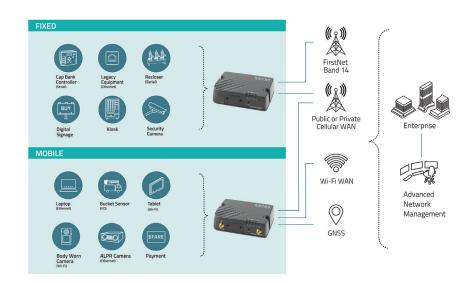
The RV55 is well suited for applications in public safety, energy, utilities, rail, ports, and smart cities.

Pick the One That Suits Your Needs

The high-performance LTE-Advanced Pro RV55 has dual Wi-Fi radios and supports GNSS, FirstNet, and CBRS. It is ideal for public safety vehicles, commercial fleets, and mobile workforces. You can securely connect critical peripherals such as cameras and tablets.

The LTE variant is ideal for industrial applications connecting via Ethernet or Serial, such as SCADA and distribution management.

The LTE-M/NB-IoT variant is well-suited for remote or hard-to-reach locations with enhanced coverage.



		RV55					
	North America	EMEA	North America	Global	Global		
	LTE		LTE-A Pro		LTE-M/ NB-IoT		
LTE CATEGORY	Cat 4 (WP7610 WP760	7)	Cat 12 (EM7511 EM7565)		Cat M1/NB1 (WP7702)		
Peak D/L	Up to 150 Mbps		Up to 600 Mbps		Cat-M1: 300kbps Cat-NB1: 27kbps		
Peak U/L	Up to 50 Mbps		Up to 150 Mbps		Cat-M1: 375kbps Cat-NB1: 65kbps		
4G LTE Frequency Bands	1900(B2), AWS(B4), 850(B5), 700(B12), 700(B13), 700(B17), 1700(B66)	2100(B1), 1800(B3), 2600(B7), 900(B8), 800(B20), 700(B28)	2100(B1), 1900(B2), 1800(B3), AWS(B4), 850(B5), 2600(B7), 900(B8), 1800(B9), 700(B12), 700(B13), 700(B14), 850(B18), 850(B19), 800(B20), 850(B26), 700(B29), 2300(B30), 1500(B32), TDD B41, TDD B42, TDD B43, TDD B46, CBRS B48,1700(B66)	2100(B1), 1900(B2), 1800(B3), AWS(B4), 850(B5), 2600(B7), 900(B8), 1800(B9), 700(B12), 700(B13), 850(B18), 850(B19), 800(B20), 850(B26), 700(B28), 700(B29), 2300(B30), 1500(B32), TDD B41, TDD B42, TDD B43, TDD B46, CBRS B48, 1700(B66)	2100(B1), 1900(B2), 1800(B3), AWS(B4), 850(B5), 900(B8), 700(B12), 700(B13), 700(B17), 850 (B18), 850(B19), 800(B20), 850(B26), 700(B28)		
3G HSPA/HSPA+ Frequency Bands*	1900(B2), AWS(B4), 850(B5)	2100(B1), 900(B8)	2100(B1), 1900(B2), AWS(B4), 850(B5), 800(B6), 900(B8), 1700(B9), 850(B19)	2100(B1), 1900(B2), AWS(B4), 850(B5), 800(B6), 900(B8), 1700(B9), 850(B19)			
2G EDGE/GSM/GPRS					050 000 1000 1000		
Frequency Bands APPROVALS	_	900, 1800			850, 900, 1800, 1900		
Regulatory	FCC, IC, PTCRB	GCF, CE	FCC, IC, PTCRB	FCC, IC, PTCRB, GCF, CE, RCM, IFT, Anatel	FCC, IC, PTCRB, GCF, CE, RCM		
Carrier	Verizon, AT&T		Verizon, AT&T/FirstNet, US Cellular, Sprint, Telus FIRSTNET READY	Verizon, AT&T, Telstra(Planned)	Verizon(Cat-M), AT&T(Cat-M)		
PART NUMBER	1104335	1104337	1104303, 1104302 (Wi-Fi)	1104332, 1104331 (Wi-Fi)	1104333		

^{*}For carrier-specific band support please refer to the hardware user guide.

	Specification		Specification
HOST INTERFACES	10/100/1000 Ethernet (RJ45)	SATELLITE NAVIGATION	LTE-A Pro Variant: 30 Channel GPS and GLONASS Receiver
	RS-232 serial port (DB-9)	(GNSS)	(Tracking Sensitivity: -160dBm)
	USB 2.0 Micro-B Connector		LTE Variant: 48 Channel Dedicated GNSS Receiver (Tracking
	3 SMA antenna (cellular, diversity, GNSS)		Sensitivity: -162 dBm)
	2 RP-SMA antenna (1x1 Wi-Fi, Optional)		Accuracy: <2 m (50%), <5 m (90%), <0.2 m/s
	LTE-M/NB-IoT: 1 SMA (cellular) only, no GNSS or Wi-Fi		Acquisition Time: 1s Hot Start
	Active GPS antenna support		Reports: NMEA 0183 V3.0, TAIP, RAP, XORA
WI-FI (Optional)	Dual Band 2.4/5GHz Wi-Fi		Multiple Redundant Servers
	Dual Radio, 802.11 b/g/n/ac (Wave2 Client Mode)		Reliable Store and Forward
	Support for 10 clients, WPA2 Enterprise per radio	SECURITY	Remote Authentication (LDAP, RADIUS, TACACS+, DMZ)
	Output power 16dBm		Inbound and Outbound Port filtering
	Configurable as Dual Band Access Point (AP) or AP+Client		Inbound and Outbound Trusted IP
	Mode		MAC Address Filtering
	Single SSID Support per radio		PCI compatible
	Captive Portal		Secure Firmware Update
INPUT/OUTPUT	Configurable I/O pin on power connector Digital Input ON Voltage: 2.7 to 36 VDC Configurable Pull-up for dry contact input	NETWORK MANAGEMENT	Secure mobile network & asset management application available in the cloud or licensed platform in the enterprise data center Fleet wide firmware upgrade delivery
	 Digital Open Collector Output > sinking 500 mA Analog Input: 0.5-36 VDC 		Router configuration and template management
	9 1		Router staging over the air and local Ethernet connection
LAN (ETHERNET/USB)	DHCP Server		Over-the-air software and radio module firmware updates
	IP Passthrough		Device Configuration Templates
	VLAN		Configurable monitoring and alerting
	Host Interface Watchdog PPPoE		Remote provisioning and airtime activation (where applicable)



	Specification		
SERIAL	TCP/UDP PAD Mode		
	Modbus (ASCII, RTU, Variable)		
	PPP		
	DNP3 Interoperability		
	Dual Serial option (with an accessory)	
NETWORK AND ROUTING	Network Address Translation (NAT)	Reliable Static Route	
	Port Forwarding	Dynamic DNS	
	Policy Routing	Verizon PNTM	
	NEMO/DMNR	IPV6 Gateway	
	VRRP		
VPN	IPsec, GRE, and OpenVPN Client		
	Up to 5 concurrent tunnels		
	Split Tunnel		
	Dead Peer Detection (DPD)		
	FIPS 140-2 compatible		
APPLICATION	ALEOS Application Framework (AAF)		
FRAMEWORK	LUA Scripting Language		
POWER	Input Voltage: 7 to 36 VDC		
	LTE Idle Power: 900mW (75 mA @ 1:	2VDC)	
	Standby Mode Power: 53 mW (4.4 m	A @ 12 VDC) triggered	
	on low voltage, I/O or periodic timer		
	Low voltage disconnect to prevent be	attery drain	
	Built-in protection against voltage tra	_	
	engine cranking and +200 VDC load of		
	Ignition Sense with time delay shutdo		
	Configurable features and ports to op	otimize power	
	consumption		
DIMENSIONS	119 mm x 33 mm x 85 mm (102 mm connectors)	n including wi-fi	
	4.69 in x 1.34 in x 3.35 in (3.70 in incl	uding connectors)	
	Weight: 320 g		

Local web user interface AT Command Line Interface (Telnet/SSH/Serial) SMS Commands SNMP Custom event triggers and reports Configurable interface, no programming Event Types: Digital Input, Network Parameters, Data Usage, Timer, Power, Device Temperature and Voltage Report Types: RAP, SMS, Email, SNMP Trap, TCP (Binary, XML, CSV) Event Actions: Drive Relay Output Operating Temperature: -40 °C to +70 °C / -40 °F to +158 °F ENVIRONMENTAL Operating Temperature (Wi-Fi variant): -30°C to +70°C / -22°F to +158°F Storage Temperature: -40 $^{\circ}$ C to +85 $^{\circ}$ C / -40 $^{\circ}$ F to +185 $^{\circ}$ F Humidity: 95% RH @ 60°C Military Spec MIL-STD-810G conformance to shock, vibration, thermal shock, and humidity IP64 rated ingress protection Safety: IECEE Certification Bodies Scheme (CB Scheme), UL 60950** Vehicle Usage: E-Mark (UN ECE Regulation 10.04), Rail Usage: EN50155 ISO7637-2, SAE J1455 (Shock & Vibration) Hazardous Environments: Class 1 Div 2- Ambient temperatures of -30 $^{\circ}$ C to +60 $^{\circ}$ C Environmental: RoHS, REACH, WEEE Includes 1st Year AirLink Complete: SUPPORT AND AirLink Management Service (ALMS) Direct 24/7 Technical Support • 3-year standard warranty; optional 2-year warranty extension 1-day Accelerated Hardware Replacement available through participating resellers In the Box: DC Power Cable, and Quick Start Guide

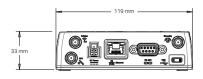
> Other Accessories (sold separately): 2000579 AC Adapter, 12VDC 6000659 DIN Rail Bracket

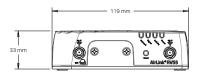
For Antenna options visit: sierrawireless.com/antennas

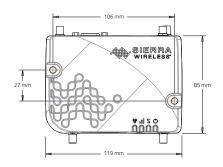
Specification

ALMS

ROUTER MANAGEMENT









^{**} Ambient temperatures of -30C to +60C

AirLink Networking Solution - Related Products

AIRLINK NETWORK MANAGEMENT SOLUTIONS

AIRLINK MANAGEMENT SERVICE (ALMS)



- Secure, Cloud-based network and asset management
- Remotely deploy, configure, monitor and manage AirLink devices
- Carrier-grade, high availability, secure, global infrastructure

AIRLINK MANAGER / MOBILITY MANAGER (AM/AMM)



- Deployable in the enterprise data center (on-premises) or in the cloud
- Advanced, end-to-end network and asset management for both fixed and mobile networks.
- Remote, real-time configuration, control and troubleshooting of AirLink devices

AIRLINK VPN APPLIANCE

AIRLINK CONNECTION MANAGER



- VPN appliance built from the ground up for Airlink routers & gateways
- Simplify deployment and management of your VPN solution, extending the enterprise to the network edge for fixed and mobile endpoints
- Carrier agnostic ACM doesn't require fixed and/or public IP
- Compatible with FIPS 140-2, and always-on VPN capability

About Sierra Wireless

Sierra Wireless (NASDAQ: SWIR) (TSX: SW) is the leading IoT solutions provider that combines devices, network and software to unlock value in the connected economy. Companies globally are adopting IoT to improve operational efficiency, create better customer experiences, improve their business models and create new revenue streams. Whether it's a solution to help a business securely connect edge devices to the cloud, or a software/API solution to help manage processes associated with billions of connected assets, or a platform to extract real-time data to make the best business decisions, Sierra Wireless will work with you to create the right industry-specific solution for your next IoT endeavor. Sierra Wireless has more than 1,300 employees globally and operates R&D centers in North America, Europe and Asia.

For more information, visit www.sierrawireless.com.

